Palmer Lake, Colorado Community Profile

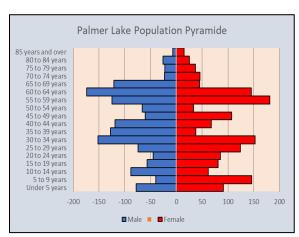
(2019 Data)

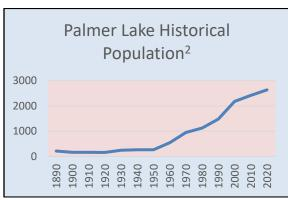
Population¹

Palmer	Lake E	l Paso County	,
Total	2,887	720,403	
Male	1405	364,305	
Female	1482	356,098	

Age of Population¹

Median Age 40.1 years 34.5 years





Income¹

	Palmer Lake	El Paso County
Median Household		
Income	\$90,133	\$57,487
Mean Household		
Income	\$95,431	\$76,178
Median Family	\$90,824	\$70,981
Income		. ,
Mean Family Income	\$99,544	\$88,673
Per capita income	\$29,203	\$29,314

Education¹

Educational Attainment

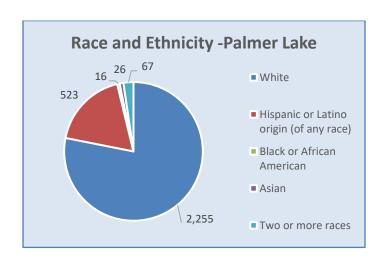
Population 25 years or older

	P	almer Lak	ke El Pa	aso County
Less than high school	153	7.2%	23,616	5.0%
High school	442	20.9%	98,112	28.5%
Some college or Associate's	799	37.8%	165,540	35.1%
Bachelor's	478	22.6%	115,581	24.5%
Graduate or professional	242	11.4%	68,464	14.5%

School Enrollment¹

Nursery school	35	10,427
Kindergarten	109	10,097
Elementary School	200	76,491
High School (9-12)	96	37,663
College or grad school	164	58,334

Race and Ethnicity (Palmer Lake)¹



Place of Residence 1 Year Ago¹

	Palmer Lake	El Paso County
Same dwelling	2,030	557,980
Elsewhere in County	77	77,572
Elsewhere in State	565	17,474
Different State	214	54,800
Abroad	0	3,374

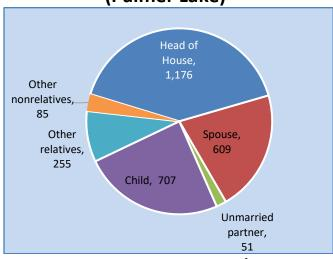
Palmer Lake, Colorado Community Profile

(2019 Data

Households¹

	Palmer Lake	El Paso County
Population	2,887	720,403
In households	2,883	702,767
In group quarters	4	17,636
Total households	1,176	265,798
Family households	747	182,032
Living alone	364	63,115
65 years and older	107	23,922
Average household si	ze 2.45	2.64
Average family size	3.10	3.14

Household Composition (Palmer Lake)¹



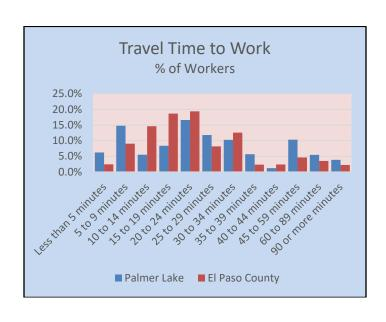
Housing Supply¹

Р	almer Lake	El Paso County
Total housing units	1,262	280,730
Occupied	1,176	265,798
Owner	977	170,245
Renter	199	95,553
Vacant	86	14,932
Homeowner Vacancy	0.6%	1.0%
Rental Vacancy Rate	7.0%	3.3%
Median value	\$289,000	\$325,000

Labor Force¹

	Palmer Lake	El Paso County
Civilian labor force	1,675	313,723
Employed	1600	284,443
Unemployed	75	29,280
Unemployment Rate	4.5%	8.6%
Armed Forces	0	27,458

Commute²



Occupation¹

	Palmer Lake	El Paso County
Management, business	572	153,546
Service	352	63,161
Sales and Office	333	67,996
Natural Resources,		
Const., Maintenance	226	27,787
Production and		
Transportation	116	28,396

Data Disclaimer: The data in this profile are compiled from multiple sources and are intended for informational purposes only. Community Matters Institute (CMI) assumes no responsibility or legal liability for the accuracy, completeness, or usefulness of any information in this profile.

Data Sources: ¹2019 data from the American Community Survey (ACS) 1 year or 5 year estimates. ²Historical records Colorado Department of Local Affairs (DOLA) in 2022.

